

HIGH PERFORMANCE ENTRANCE MATTING

INTRAlux Linear

Heavy duty ribbed fibre for proven longevity and durability. An efficient and cost effective solution for a wide range of busy commercial environments.



STRENGTH RATING - MEDIUM




ZONAL OPTION - 2+3



BASIC RANGE OF DESIGN OPTIONS




WARRANTY - 5 YEARS



SPECIFICATION

Product Reference	INTRAlux Linear Polypropylene Sheet Fibre Barrier Matting
Material	1400g/m² pile weight polypropylene Entrance Matting
Installation	With surface of mat level with adjoining floor coverings Surface mounted with low profile ramped edging trim
Location	Internal areas
Construction	Latex backing with Polypropylene Ribbed Fibre
Weight	3.0kg/m2
Depth	10mm
Roll Size	15m x 2m

PROFILE




- A 2mm
- B 8mm
- PVC Backing
- 2 Fibre Pile
- 3 Subfloor

For full specification details request our INTRAlux sample folder

COLOURS




443 Anthracite



451 Grey

.135





INTRAlux Rib INTRAlux Linear

Gallery
Commercial Offices

